WORK SHELL




Comfortable and durable helmet, ideal for use during long and tough work session.

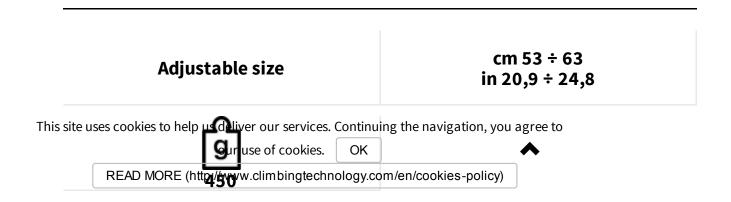
Main characteristics:

- structured shell, high impact absorbing capacity;
- accurate head strap adjustament turn-knob;
- designed to provide a good upper-eyesight when climbing;
- ultra-comfortable interior cosmetics;
- professional head lamp clips;
- chin strap designed to release if snagged (strength less than 25 daN);
- compatible with earmuffs attach kit (EARMUFFS KIT), with bayonet joint, conceived for use with earmuffs 3M-Peltor or Sperian;

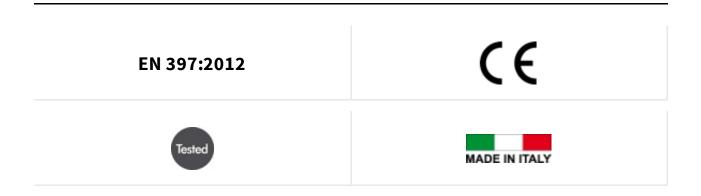
• compatible with VISOR WS in polycarbonate scratch and fog resistant, transparent (ref. 6X9410C) or smoke (6X9411C).



TECHNICAL FEATURES



STANDARD AND ADDITIONAL INFORMATION



CLIMBING TECHNOLOGY by Aludesign S.p.A.

Via Torchio, 22 - 24034 Cisano Bergamasco

(BG) - Italy

Phone: +39 035 78 35 95 Fax: +39 035 78 23 39

Italy: vendite@aludesign.it

Foreign: commerciale@aludesign.it

VAT code: 01893550168 Fiscal code: 01605500139

VAT # **01893550168** - REA: BG-293905 - share capital 420.000 Euro. Images and content protected by Copyright and property of **Aludesign SpA**